

D-TECT 1 Motion Detector

The D-TECT1 is a BS8418 compliant, highly cost-effective quad PIR external movement detector, which can be used to control cameras, connect to alarm panels and other alarm warning devices. It is equipped with a pan and tilt dual infra-red scanner with two volt-free relay outputs, programmable beam ranges of 10, 20 and 30 metres.

No other movement detectors are more versatile or offer such a wide range of features to enhance the detection of threats and significantly reduce the incidence of false alarms.

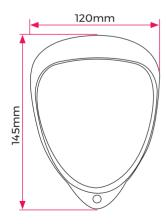
*D-TECT 1 is not available in the United Kingdom.

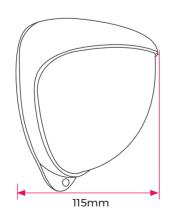


PRODUCT CODES

GJD110 D-TECT 1 Motion detector silver housing **GJD110W** D-TECT 1 Motion detector white housing **GJD115** D-TECT 1 Plastic silver housing

DIMENSIONS





FEATURES

Adjustable pan and tilt
Selectable range
settings
Covert sensor module

BENEFITS

Modern design
Exceptional resistance
to false alarms
Easy to install and highly
cost effective

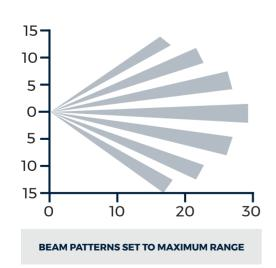


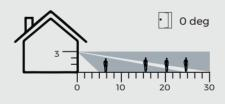
ACCESSORIES

GJD304	Conduit adaptor
GJD308	D-Guard
GJD380	Walk tester

RANGE	10m, 20m or 30m programmable
COVERAGE	10° - 70° detection angle, 30m x 30m max
ADJUSTMENT	180° pan + 90° tilt
MOUNTING HEIGHT	Up to 6m - Optimum 3m
FRESNEL LENS	28 zones for each Pyro pair
CUSTOMISED OPTICS	Double silicon shielded quad element eliminates 50,000 LUX of white light
INDICATORS	1 x Blue LED on detection (configurable on/off)
OUTPUTS	2 x volt-free, silent solid state magnetically immune contacts
POWER INPUT	9-15 VDC
CURRENT	8 mA (12V nominal)
PULSE COUNT	1-2
WALK TEST	Output test mode with LED indication
OPERATING TEMP	-20°C to +55°C conformally coated electronics for increased stability
TEMP. COMPENSA- TION	Digital sensitivity adjustment
HOUSING	High impact zinc alloy or ABS plastic
PROTECTION RATING	IP65
DIMENSIONS	145 x 120 x 115 mm
WEIGHT	740g NET, 870g GROSS
CABLE <200M	Utilising all 3 outputs (incl. tamper) - 8 core 7/0.2mm
CABLE <500M	Utilising all 3 outputs (incl. tamper) - 8 core 16/0.2mm

BEAM PATTERNS



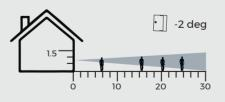


MULTI-BEAM OPTIMUM

HEIGHT 3 METRES

RANGE MAXIMUM

MODULE TILT 0 DEGREE

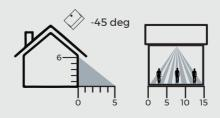


PET IMMUNITY

HEIGHT 1.5 METRES

RANGE MAXIMUM

MODULE TILT -2 DEGREE



CURTAIN COVERAGE

HEIGHT 6 METRES

RANGE MAXIMUM

MODULE TILT -45 DEGREE